Innovative Handheld Heat Stress Monitor

SCARLET TECH

# TWL-1S



#### DESIGNED FOR EASY HEAT RISK ASSESMENT

- 4 essential sensors for thermal comfort measurement
- Built-in WBGT and TWL algorithm
- Intuitive user interface wireless remote notification
- Shipped with tool box and tripod for easy carriage and use
- Scarlet software TWLIT for quick setup and data download

## **| Features**



#### **Sensor Protection**

- Humidity sensor is well protected by a replace able polypropylene filter in a solid shield
- A silicone pad keeps the anemometer from ddust

#### Wind Cup

- Cup anemometer catures wind from any direction. You do not have manually decide the wind direction vefore measuring wind speed
- Compared to impeller, wind cup is not restricted to wind direction

#### **Risk Indication**

- Backlights color indicates the risk level based on TWL
- Recommended schedule for work, rest and rehydra tion is intergrated
- Configurable timers to schedule the work time

#### **Remote Warning**

When work timer expires or thermal risk is high, pager carriers willbe notified with wireless technology.

The coverage is 200 meters in an open space

### **TWL-1S Monitor**



Low risk
Unrestricted zone

TWL: >140



**Medium risk** 

Cautionary zone

TWL: 115 - 140



High risk

TWL: < 115

## Applications

It is essential to assess thermal risk and manage thermal hazards associated with the work environment and protect the health of the workforce in order to reduce time lost due to thermal illnesses and increase the efficiency of working in the heat. TWL-1S can be applied to outdoor and indoor work sites for assessing the thermal risk level. Once the TWL has been identified, there is a recommended schedule for enables the site managers to stay alert with alert with high thermal risk within 200 meters.









Open-cut mining

Aluminun, metal cable

Glass

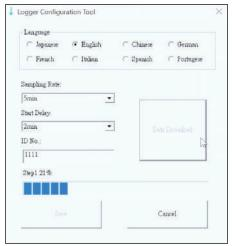
Construction, cement

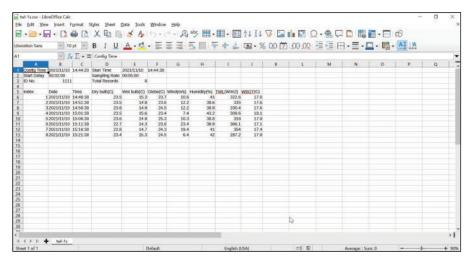
## | Data Logging

The advanced built-in data logger in TWL-1S allows you to do data logging while still keeping your screen active for other measuring activity. Keep your data logging active and monitor other measurement at the front screen. Getting two things done at the same time.



Data Logging icon





## | Technical Specification

#### Sensor

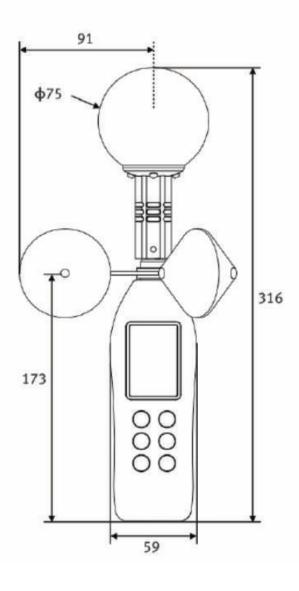
TWL-1S Heat Stress Monitor measures air temperature ( $T_a$ ), relative humidity (%RH), globe bulb temperature ( $T_g$ ) and wind speed (WS), whereas wet bulb temperature ( $T_w$ ) is derived from  $T_a$ . %RH at sea level atmosphere pressure.

#### **Heat Indecies**

WBFT (Wet Bulb Globe Temperature) and TWL (Thermal Work Limit) can be calculated on the device. WBGT is derived from  $T_{\rm w}$ ,  $T_{\rm g}$  or/and  $T_{\rm a}$  wheather indoor or outdoor. TWL is derived from  $T_{\rm w}$ ,  $T_{\rm g}$ ,  $T_{\rm a}$  WS wuth the assumption of safe maximnm core temperature for human < 38.2°C

#### Calibration

Annual recalibration is recommended for the hummidity sensor with built-in calibration program and optional calibration kit.



Temperature sensor	Range 060 °C Accuracy ±0.6 °C
U.midit.concer	
Humidity sensor	Range 595 %RH Accuracy ±3% (at 25 °C;1090 %RH); ±5% (others)
Globe bulb indoor	Range 080 °C Accuracy ±1.0 °C (1540 °C); ±1.5 °C (others)
Globe bulb outdoor	Range 080 °C Accuracy ±1.5 °C (1540 °C); ±2.0 °C (others)
Wind speed	Range 0.510 m/s Accuracy ±(2% of reading + 0.2) m/s
WBGT formula	Indoor WBGT = $0.7 \times T_w + 0.3 \times T_g$ Outdoor WBGT = $0.7 \times T_w + 0.2 \times T_g + 0.1 \times T_a$
WBGT indoor	Range 066 °C
WBGT outdoor	Range 064 °C
TWL calculation	Dynamic calculation based on T <sub>w</sub> , T <sub>g</sub> , T <sub>a</sub> and WS. Safe max. T <sub>core</sub> < 38.2 °C
Display	32(W) x 50(H) mm LCD screen
Backlight	Yes. Color depends on TWL measurement
Power supply	4x AAA batteries supply 6V
Power consumption	6 mA with backlight off
Battery indicator	Yes
Battery life	120 hr with alkaline batteries
Dimension	59(W) x 37(D) x 316(H) mm Globe bulb 75 mm diameter Wind cup 91 mm rotation radius
Weight	330g
Enslosure	ABS
Standard	CE-compliant
Sensor protection	Polypropylene filter
Operating range	-1060 °C
Pager frequency	433 MHz
Pager dimension	51(L) x 74(W) x 28(H) mm
Pager weight	76g
Alarm loudness	85db @ 10 cm
Logger memory	2,000 readings
Standard accessory	Tripod x 1, pager x 1, AA battery x 1, AAA battery x 4 USB cable x 1, toolbox x 1, comformity certificate, user manual (Noted: Pager only in TWL-1SR version)
Calibration kit	Optional. MgCl <sub>2</sub> and NaCl O-ring sealed bolttles
Storage condition	25 °C indoor



Scarlet Tech Co., Ltd.
© 2021 Scarlet Tech Co., Ltd. All rights reserved.
4F-3, No. 347 , HePing E Rd, 2nd Sec, DaAn District, Taipei City 106, Taiwan info@scarlet.com.tw
www.scarlet-tech.com